

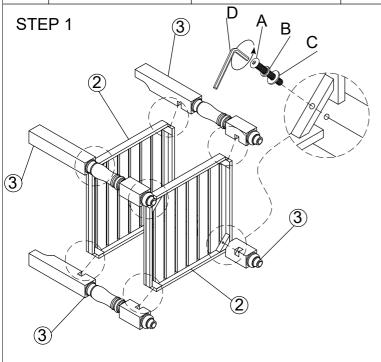
ASSEMBLY INSTRUCTION

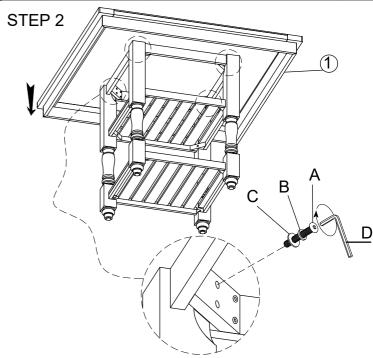
ITEM # 5906WH-36

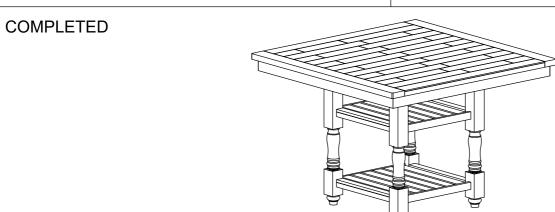
DESCRIPTION: COUNTER HEIGHT TABLE

NO	PARTS LIST		QTY
1	TABLE TOP		1pc
2	BOTTOM SHELVES		2pcs
3	TABLE LEGS	THE PARTY OF THE P	4pcs

I	VIENTIEIGHT TABLE						
	NO	HARDWARE LIST		QTY			
	А		BOLT 5/16"x 60mm	16pcs			
	В		SPRING WASHER 5/16"xØ13x1.5mm	16pcs			
	С	0	FLAT WASHER 1/4"xØ19x1.5mm	16pcs			
	D		ALLEN KEY	1pc			







For items use on wooden floor, hard surfaces or carpets, it is recommended to install protective pads under all legs and supports to avoid/prevent from damages/scratches and discoloration Do not tighten bolts until completely assembled

Care instructions:

- . Dust often using a clean, soft, dry ang lint-free cloth.
- . When blot spills, wipe with a clean, damp cloth immediately.
- . We do not recommend the use of chemical cleansers, abrasives or furniture polish on our lacquered finish.
- Hardware may loosen over time. Periodically check to make sure all connections are tight. Re-tighten if necessary.

PAGE 1 OF 1

MADE IN VIETNAM