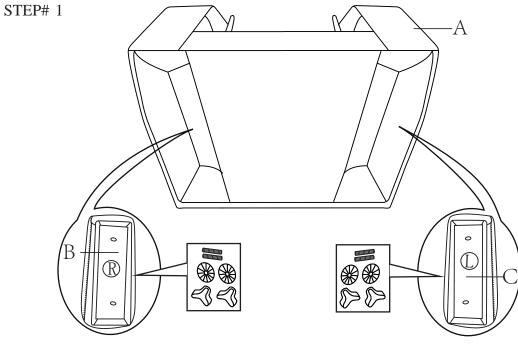


## ITEM NO.: 9388GRY-1 SWIVEL GLIDER RECLINING CHAIR

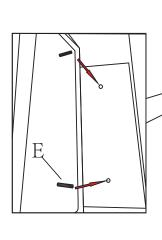
NOTE: Do not use power tools for assembly. Power tools increase the risk of over tightening which leads to splitting or cracking the wood.

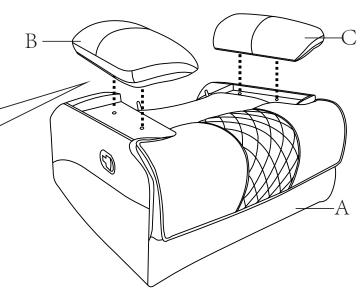
## COMPONENT LIST (SOFA)

NO.	DRAWING	QTY	DESCRIPTION
А		1	SEAT
В		1	LSF ARM
С		1	RSF ARM
D		1	BACK REST
E		4	THREADED BOLT M6*6CM
F		4	WASHER
G		4	STAR KNOB

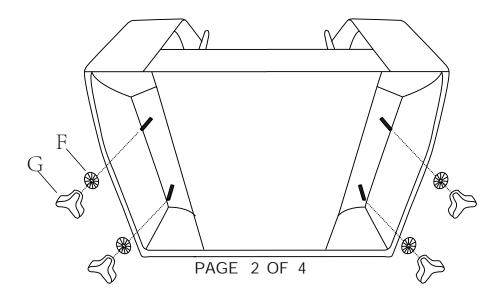


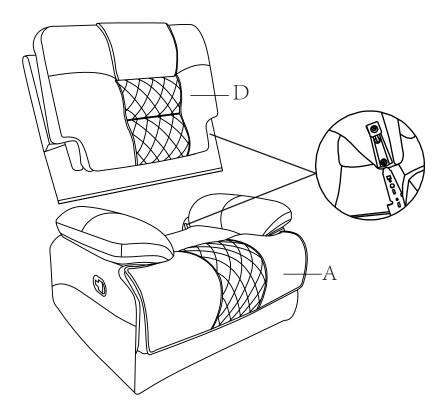
STEP# 2



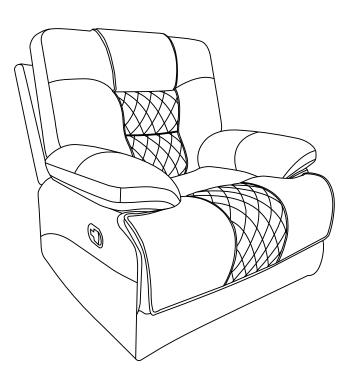


STEP# 3

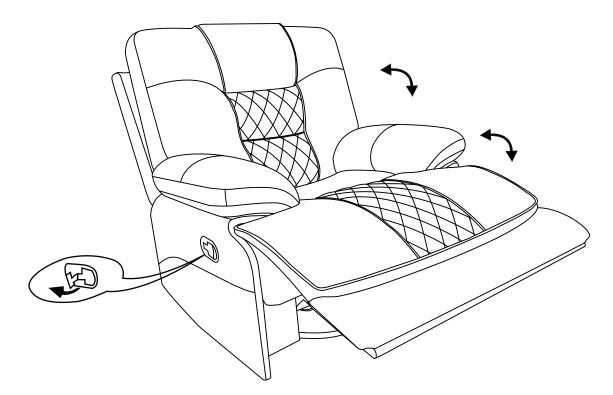




STEP#5



PAGE 3 OF 4



## Care Instruction for Leather air Furniture.

In order to maintain the original appearance of your leather air furniture, please follow below simple care procedures:

- Avoid exposing furniture directly to sunlight or heating and air conditioning outlets. Sunlight and/or exposure to heating and air conditioning outlets will fade/damage leather air furniture .
- Do not place your upholstered furniture too close to windows, radiators, or vents and be sure to use window, radiators, or vents.
- Vacuum or wipe with a soft brush to remove dust.



For items used on wooden floor, hard surfaces or carpets, it is recommended to install protective pads. under all legs supports to avoid/prevent from damages/ scratches discoloration.