ASSEMBLING INSTRUCTIONS

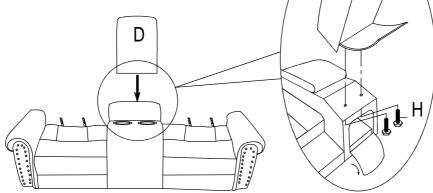
ITEM NO: 9204CC-2PW POWER DOUBLE RECLINING LOVE SEAT WITH CENTER CONSOLE

CONSOLE BACK REST IS STORED IN THE BOTTOM OF THE SEAT, PLESAE TAKE OUT FOR ASSEMBLY.

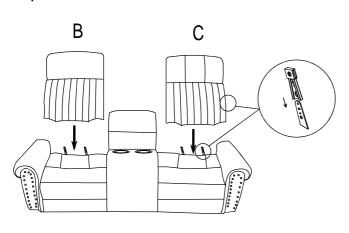
NO.	PARTS LIST	QTY	DESCRIPTION
А		1	SEAT
В		1	LSF BACK REST
С		1	RSF BACK REST
D		1	CONSOLE BACK REST
Е		1	LSF EAR
F	$\overline{\mathbb{Q}}$	1	RSF EAR
G		1	PLUG WITH WIRE

NO.	HARDWARE LIST	QTY	DESCRIPTION
Н		2	BOLT

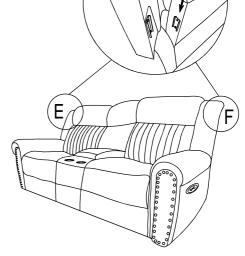




Step 2







E/F

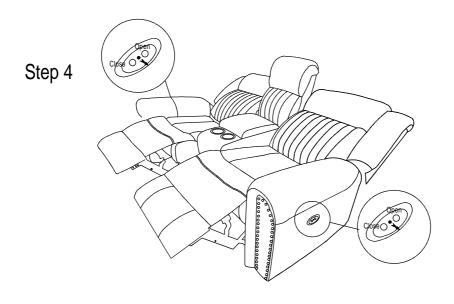
MADE IN VIETNAM

ASSEMBLING INSTRUCTIONS


ITEM NO: 9204CC-2PW POWER DOUBLE RECLINING LOVE SEAT WITH CENTER CONSOLE

Step 3 # Align the femal metal bracket at the back onto the male metal bracket at the seat, insert back rest to the seat then push to the end and make sure it is fixed in position securely.

Step 4 # Align the metal bracket at the ear onto the male metal bracket at the back rest, push the ear down and make sune it is fixed in position securely.



Step 5 # Completed



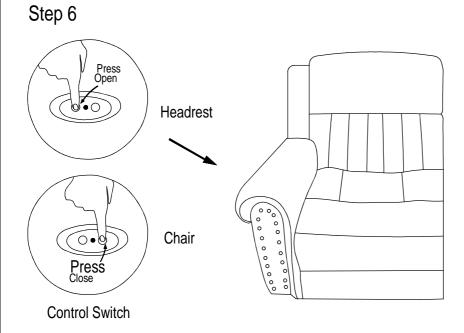
CARE INTRUCTION POLYESTER FURNITURE

In order to maintain the original appearance of your polyester, please follow below simple care procedures.

°Avoid exposing furniture directly to sunlight or heating and air conditioning outlets. Exposure to sunlight or heating and air conditioning outlets will fade/damage polyester.

°Wipe gently with a damp soft cloth to remove dust , dirt and any grime build up.

MADE IN VIETNAM Page: 2/3



CARE INSTRUCTION FOR POLYESTER: In order to maintain the original appearance of your polyester furniture, please follow below simple care procedure.

- Avoid exposing furnitere directly to sunlight or heating and air conditioning outlets. exposure to sunlight or heating and air conditioning outlrts will fade/damage polyester.
- Wipe gently with a damp soft cloth to remove dust, dirt and any grime build up.

• WARNING

- Disconnect the electrical plug from the wall outlet before cleaning, moving, serving or when not in use for an extended period of time.
- Plug directly into a wall outlet. Do not use an extension cord or adaptor.
- Check the condition of the power transformers, electrical cords, plugs and connectors monthly. Keeps the power
 adaptor and electrical cords away from heat sources. Never operate the unit with a damaged power adaptor,
 electrical cord, plug or connector.
- Before moving the product, please disconnect the electrical plug from the wall outlet and secure the mechanism to prevent unexpected opening or movement. Never move the product by the mechanism, legrest, or reclining back.
- Do not attempt to disassemble or service the adaptor or motor. No serviceable part are inside.
- Do not allow electrical cord to be pinched between moving parts or between the frame and the floor . Do not place cord under carpet or in location where it could become worn.
- Unplug the power cord immediately if you detect strange odors or fumes coming from the chair.

MADE IN VIETNAM Page: 3/3