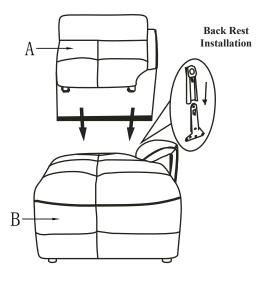


Assembly Instruction RSF Chaise,Push Back Recliner ITEM NO.:9469NVB-RC

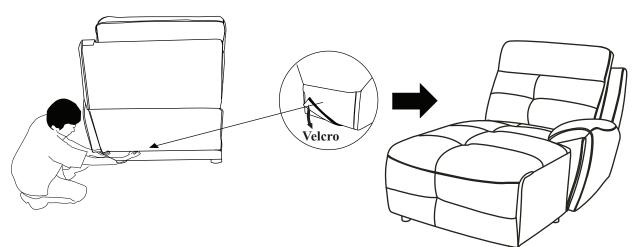
NOTE: Do not use power tools for assembly. Power tools increase the risk of over tightening which leads to splitting or cracking the wood.

COMPONENT LIST (CHAIR)

NO.	DRAWING	QTY	DESCRIPTION
Α		1 PC	BACK REST
В		1 PC	SEAT

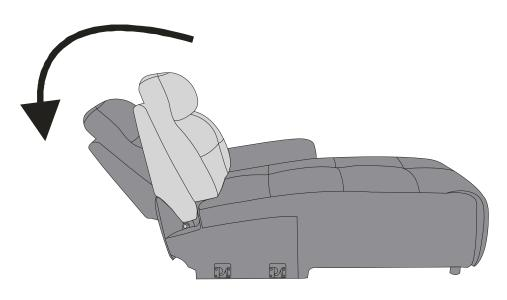


STEP#2



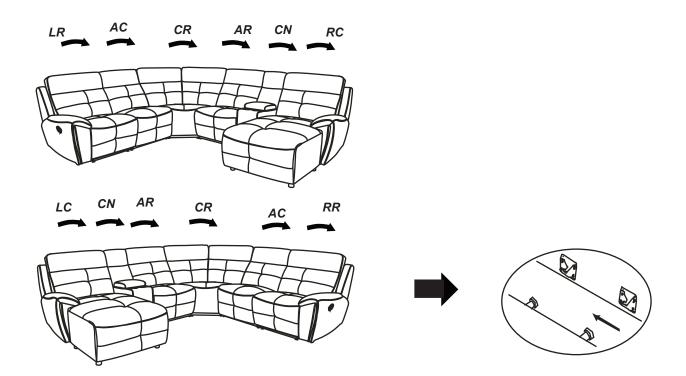
STEP#3

Pushing the back cushion for reclining the back.



STEP#4

Connect each piece.



CARE INSTRUCTION FOR POLYESTER:

In order to maintain the original appearance of your polyester furniture, please follow below simple care procedure :

- Avoid exposing furniture directly to sunlight or heating and air conditioning outlets. Exposure to sunlight or heating and air conditioning outlets will fade/damage polyester.
- Wipe gently with a damp soft cloth to remove dust, dirt and any grime build up.