

# **Assembly Instruction**

## ITEM NO.: 8229NBE-3

#### DOUBLE RECLINING SOFA

NOTE: Do not use power tools for assembly. Power tools increase the risk of over tightening which leads to splitting or cracking the wood.

## COMPONENT LIST (SOFA)

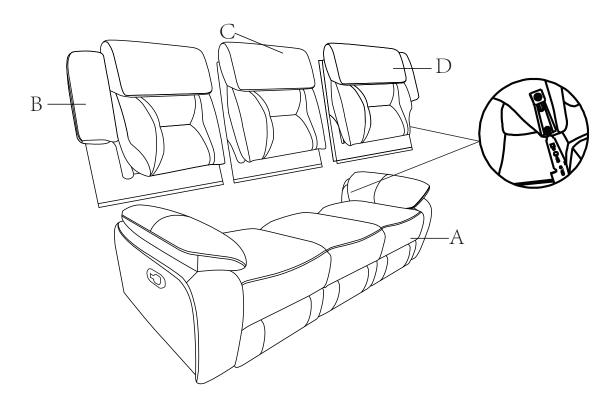
NO.	DRAWING	QTY	DESCRIPTION
А		1	SEAT
В		1	LSF BACK REST
С		1	MIDDLE BACK REST
D		1	RSF BACK REST

STEP# 1

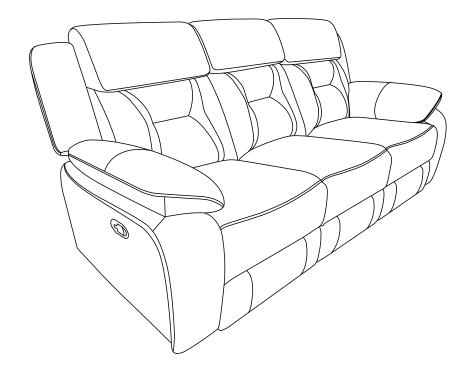
 $Attach\ LSF\ Back\ Rest(B)\ and\ RSF\ Back\ Rest(D)\ to\ the\ Seat\ (A).$ 

STEP# 2

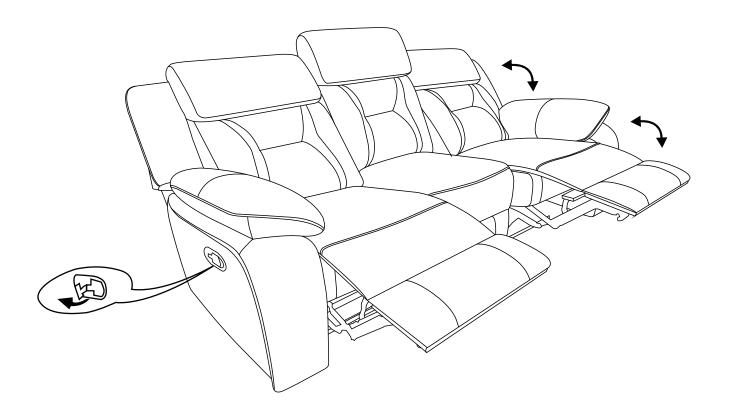
Attach Middle Back Rest (C) to the seat(A) .



STEP#3 Completed



PAGE 2 OF 3



## Care Instruction for Leather air Furniture.

In order to maintain the original appearance of your Polished Microfiber furniture, please follow below simple care procedures:

- Avoid exposing furniture directly to sunlight or heating and air conditioning outlets.
  Sunlight and/or exposure to heating and air conditioning outlets will fade/damage polished microfiber.
- Do not place your upholstered furniture too close to windows, radiators, or vents and be sure to use window, radiators, or vents.
- Vacuum or wipe with a soft brush to remove dust.

For items used on wooden floor, hard surfaces or carpets, it is recommended to install protecve pads.

under all legs supports to avoid/prevent from damages/ scratches discoloration.