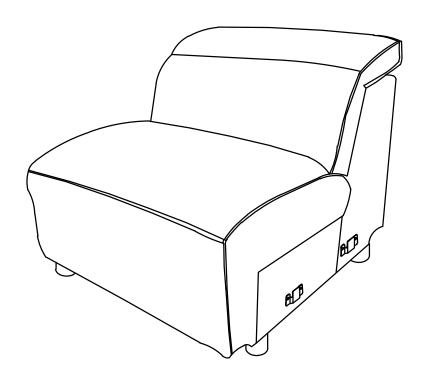


## ASSEMBLY INSTRUCTION ITEM: 8414GRY-AC (2/5)Armless Chair

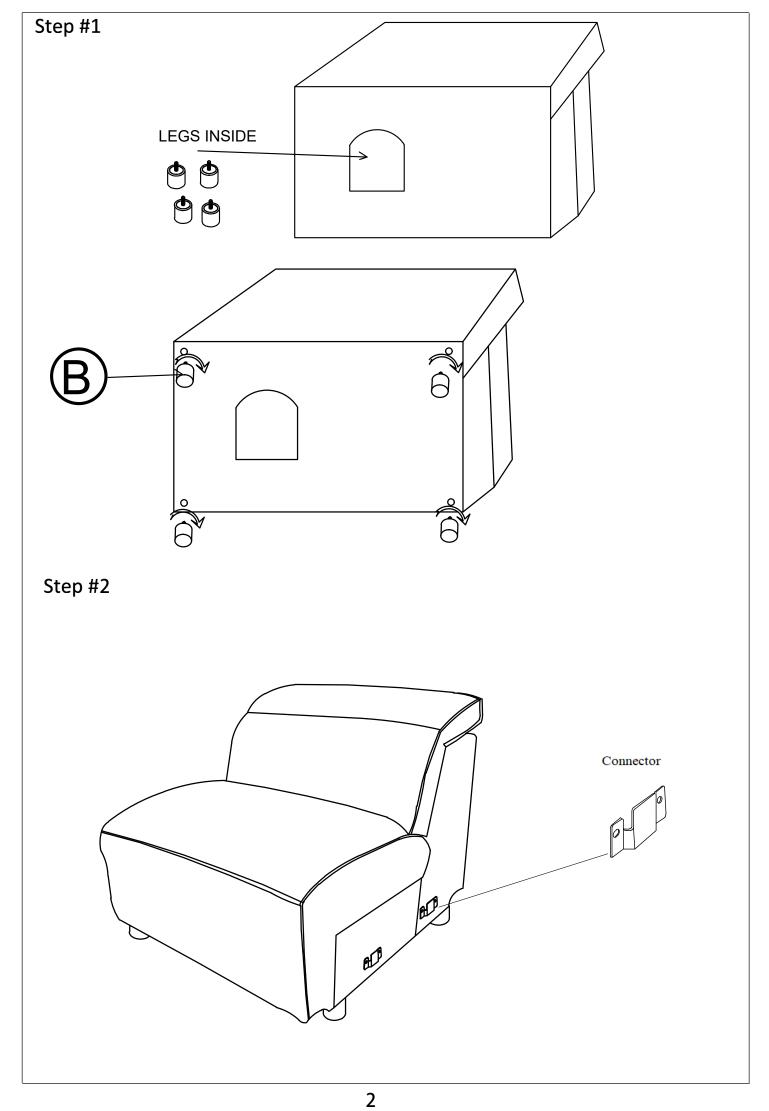


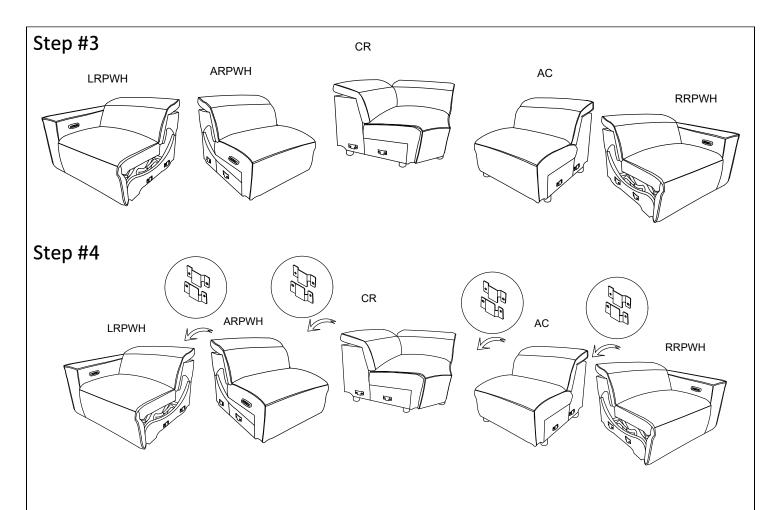
NOTE: Do not use power tools for assembly. The use of power tools increases the risk of over-tightening, which can result in wood splitting or cracking.



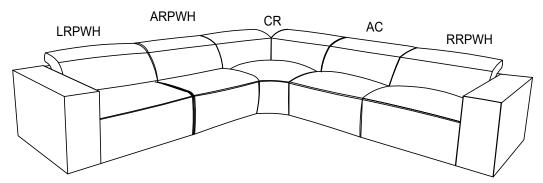
## Component

| No | Drawing | Qty | Description              |
|----|---------|-----|--------------------------|
| А  |         | 1   | SEAT                     |
| В  | •       | 4   | PLASTIC LEGS<br>Ø60*40mm |





## Step #5



## Care Instruction for Textured Fabric Furniture:

In order to maintain the original appearance of your textured fabric Furniture, please follow below simple care procedures:

- Avoid exposing furniture directly to sunlight or heating and air conditioning outlets. Sunlight and or exposure to heating and air conditioning outlets will fade/damage textured fabric.
- Vacuum or wipe with a soft cloth to remove dust.
- Hardware may loosen over time. Periodically check to make sure all connection are tight, Re-tighten if necessary.



For items use on wooden floor, hard surfaces or carpets, it is recommended to Install protective pads under all legs and supports to avoid/prevent from damages/scratches and discoloration.