

ASSEMBLY INSTRUCTION

ITEM NO. 8334BLK-3

DOUBLE RECLINING SOFA WITH DROP DOWN CUP HOLDER

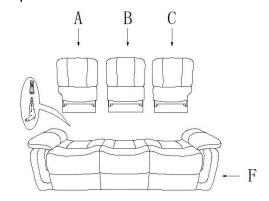
NOTE: Do not use power tools for assembly. Power tools increase the risk of over tightening which lead to splitting or cracking the wood.

COMPONENT LIST

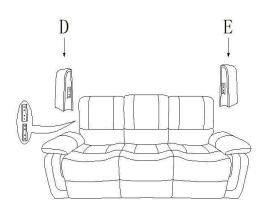
NO.	DRAWING	QTY	DESCRIPTION
А	F q	1	LSF BACK REST
В		1	MIDDLE BACK REST
С		1	RSF BACK REST
D		1	LSF EAR
E		1	RSF EAR
F		1	SEAT

Please follow the drawings below to assemble the item

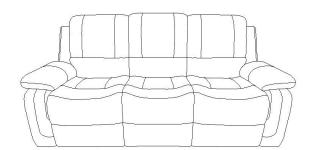
Step1.Align the female brackets at the back rest onto the male brackets at the seat,insert and push to the end, make sure the brackets are secured in position. Step2.Insert the LSF ear and RSF ear to the back rest and make sure it is secured in position

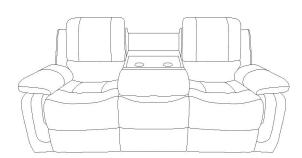


Step3.Completed



Step4.Pull the middle back to the seat to use cup holder function





CARE INSTRUCTION FOR AIREHYDE MATCH FURNITURE

- Avoid exposing furniture directly to sunlight or heating and air conditioning outlets. Exposure to sunlight or heating and air conditioning outlets will fade/damage AireHyde match.
- Wipe gently with a damp soft cloth to remove dust, dirt and any grime buildup.
- Wipe the AireHyde match with professional cleanser