## H O M FLEG A N C E

## **Assembly Instruction**

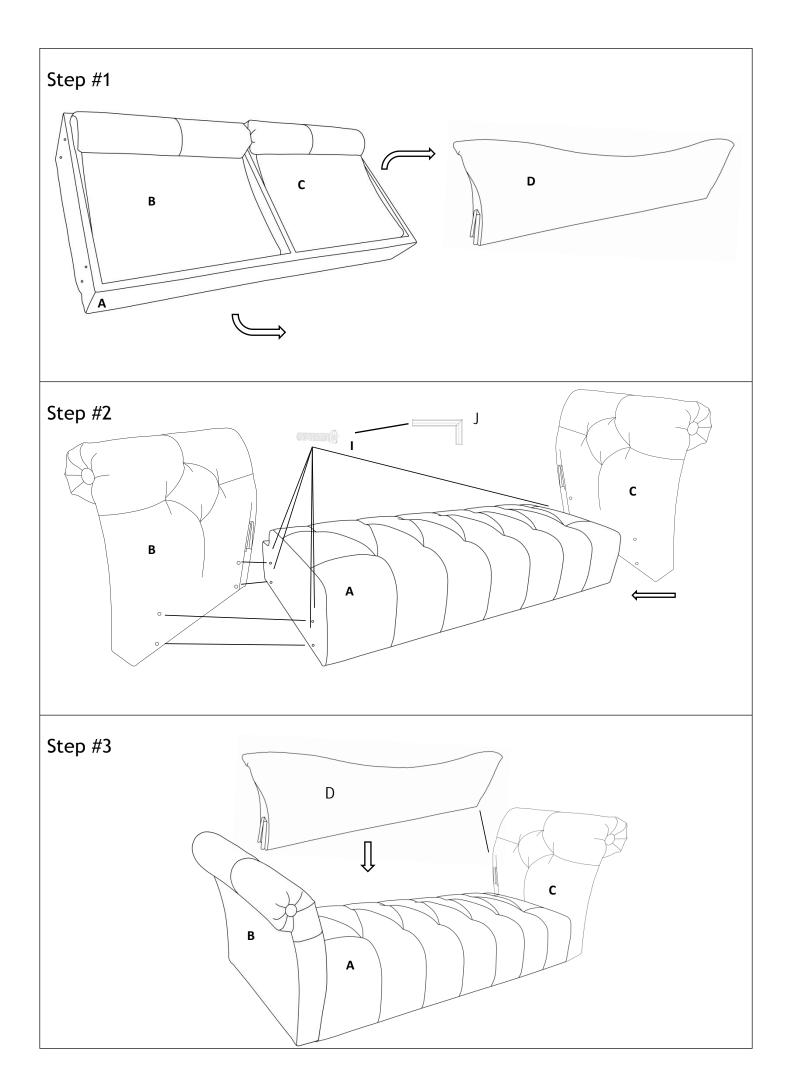
ITEM NO.:1045BR-3 SETTEE

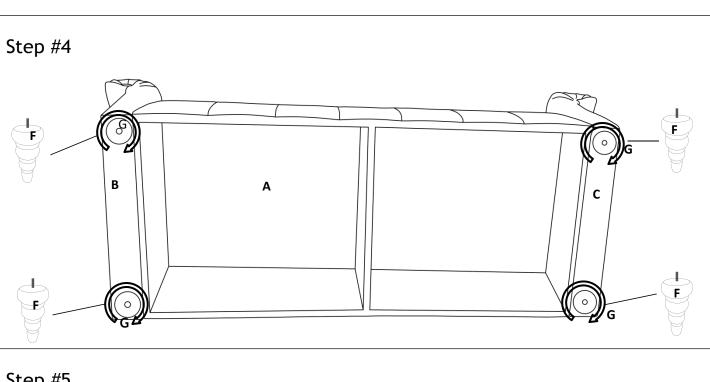


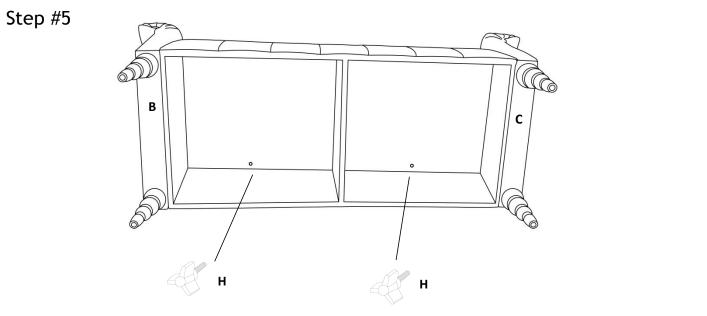
Note: Do not use power tools for assembly. Power tools increase the risk of over tightening which lead to spliting or cracking the wood.

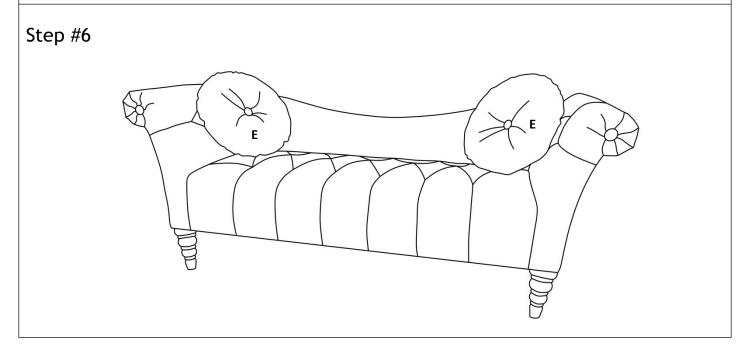
## Component list

NO	Drawing	Qty	Description
А		1	SEAT
В		1	LSF ARM
С		1	RSF ARM
D		1	BACK REST
E		2	PILLOW
F		4	WOODEN LEG (H=7.75")
G	0	4	FLAT WASHER Φ=1.77"
Н		2	BOLT ARBOR
I		8	BOLT (M8*60)
J		1	ALLEN WRENCH









## Care Instruction for Linen-Like Furniture:

In order to maintain the original appearance of your Linen-Like Furniture, please follow below simple care procedures:

- Avoid exposing furniture directly to sunlight or heating and air conditioning outlets. Sunlight and or exposure to heating and air conditioning outlets will fade/damage Linen-Like.
- Vacuum or wipe with a soft cloth to remove dust.



For items use on wooden floor, hard surfaces or carpets, it is recommended to Install protective pads under all legs and supports to avoid/prevent from damages/scratches and discoloration.