

ASSEMBLING INSTRUCTIONS

ITEM NO: 9467BR-3 Double Reclining Sofa

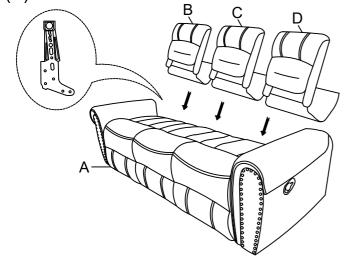
• NOTE: Do not use power tools for assembly. Power tools increase the risk of over tightening which lead to splitting or cracking the wood.

COMPONENT LIST

NO.	DRAWING	QTY	DESCRIPTION	NO.	DRAWING	QTY	DESCRIPTION
Α		1 PC	SEAT	D		1 PC	RSF BACK REST
В		1 PC	LSF BACK REST	E		1 PC	LSF EAR
С		1 PC	MIDDLE BACK REST	F		1 PC	RSF EAR

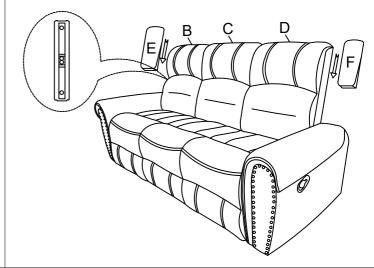
STEP 1:

Attach LSF Back Rest (B), RSF Back Rest (D) and Middle Back Rest (C) to the Seat (A).

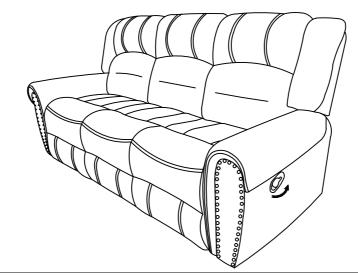


STEP 2:

Attach the LSF Ear (E) to Left Back Rest (B) and RSF Ear (F) to the RSF Back Rest (D).



STEP 3: Completed

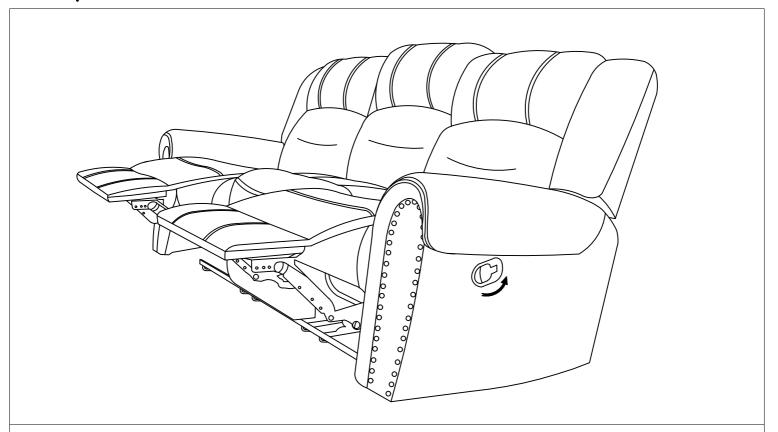


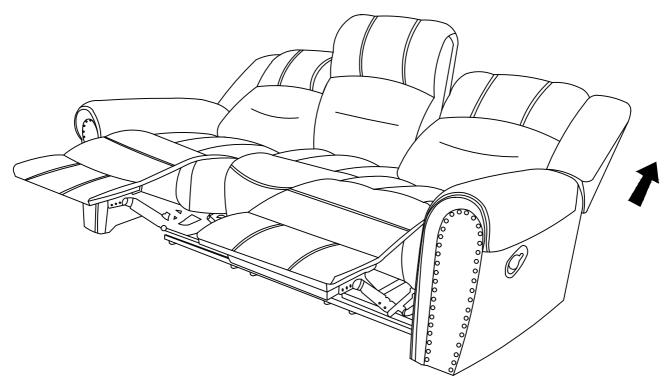
MADE IN VIETNAM Page: 1/2



ASSEMBLING INSTRUCTIONS

ITEM NO: 9467BR-3 Double Reclining Sofa





CARE INTRUCTION FOR 100% POLYESTER FURNITURE.

In order to maintain the original appearance of your 100% polyester funiture, please follow below care procedures.

- Avoid exposing furniture directly to sunlight or heating and air conditioning outlets. Sunlight and or exposure to headting and air conditioning outlets will fade/damage fabric.
- ° Do not place your upholstered furniture too close to windows, radiators, or vents and be sure to use window, radiators, or vents.
- Vacuum or wipe with a cloth regularly to remove dust.

A

For items used on wooden floor, hard surfaces or carpets, it is recommended to install protecve pads under all legs supports to avoid/prevent from damages/scratches discoloration.

MADE IN VIETNAM Page: 2/2