

## ASSEMBLY INSTRUCTION

ITEM NO: 9289DB-CR CORNER SEAT

LEGS ARE STORED IN THE BOTTOM OF THE SEAT, PLEASE TAKE OUT FOR ASSEMBLY.

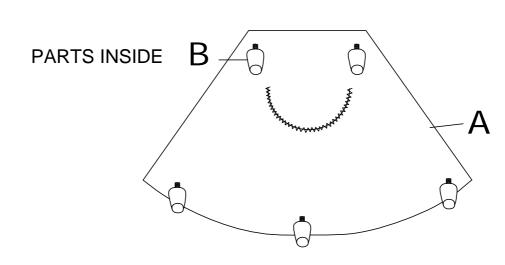
10.	PARTS LIST	QTY	DESCRIPTION	N	10.	HARDWARE LIST	QTY	DESCRIPTIO
А		1	CORNER SEAT	E	В	H80mm	5	PLASTIC LEGS



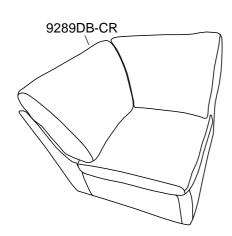
## ASSEMBLY INSTRUCTION

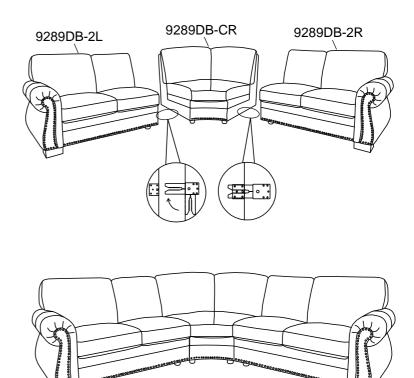
ITEM NO: 9289DB-CR CORNER SEAT

**STEP # 1** 



STEP # 2





## CARE INSTRUCTION FOR TOP LEATHER WITH PU FURNITURE

In order to maintain the original appearance of your funiture, please follow below care procedures . °Avoid exposing furniture directly to sunlight or heating and air conditionging outlets. sunlight and/ or exposure to heating and air conditioning outlets will fade/damage top leather with pu. do not place your upholstered furniture too close to windows, radiators, vents and be sure to use window treatments to block the sun's rays. °Wipe with a soft brush to remove dust.

MADE IN VIETNAM