

## **Assembly Instruction**

ITEM No.: 8530EB-1 Swivel Reclining Chair, Ebony

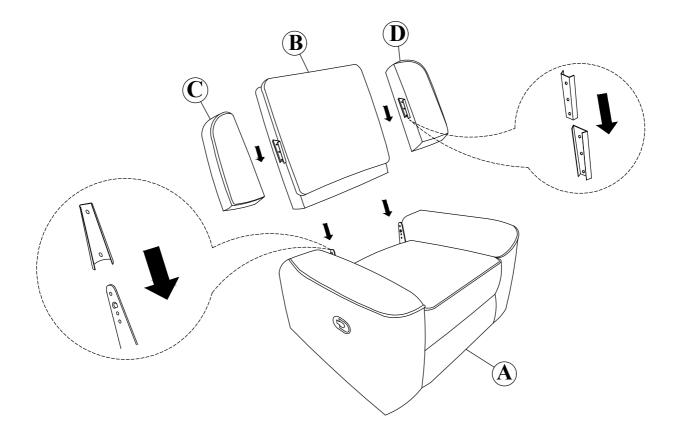


Ears and Back rest are stored at the bottom of seat, please take out for assembly.

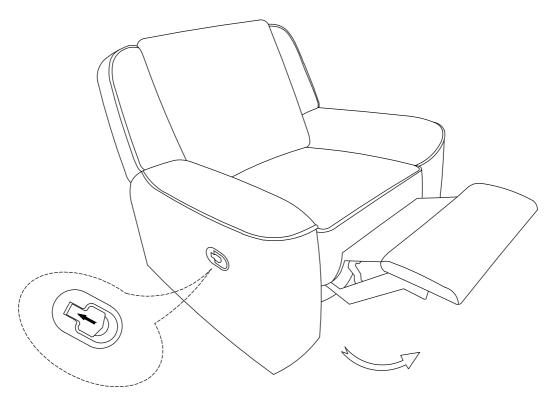
Note: Do not use power tools for assembly. Power tools increase the risk of over tightening which lead to spliting or cracking the wood.

## Component list

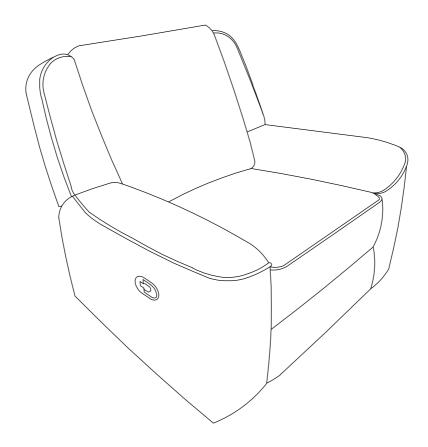
No	Drawing	Qty	Description
A		1	SEAT
В		1	BACK REST
С		1	LSF EAR
D		1	RSF EAR



Step #2



Pull to recline the chair



## Care Instruction for Chenille Furniture:

In order to maintain the original appearance of your chenille Furniture, please follow below simple care procedures:

- Avoid exposing furniture directly to sunlight or heating and air conditioning outlets. Sunlight and or exposure to heating and air conditioning outlets will fade/damage chenille.
- Vacuum or wipe with a soft cloth to remove dust.



For items use on wooden floor, hard surfaces or carpets, it is recommended to Install protective pads under all legs and supports to avoid/prevent from damages/scratches and discoloration.